


DNS Privacy with Speed? Evaluating DNS over QUIC and its Impact on Web Performance

Luca Schumann, Mike Kosek, Trinh Viet Doan | Technical University of Munich

Robin Marx | KU Leuven

Vaibhav Bajpai | CISPA Helmholtz Center for Information Security

Ripe85 2022



Motivation



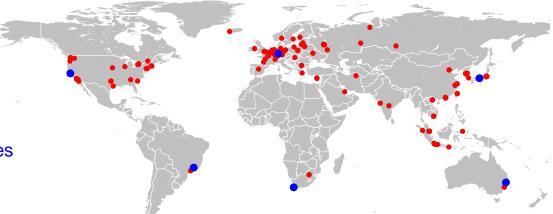
- Web traffic shifted to HTTPS
- User profiles can be derived by observing unencrypted DNS queries using DNS over UDP (DoUDP)
- Addressed by DNS over TLS (DoT) and DNS over HTTPS (DoH)
- Both are constrained by the round-trips required for the TCP+TLS handshake (2-RTT+)
- QUIC combines connection and encryption into 0/1-RTT handshake
- DNS over QUIC (DoQ) aims to provide DNS privacy with minimal latency

Impact of DoQ on Web performance?

Target Resolvers and Vantage Points



- Target Resolvers
 - ZMap Scan of the IPv4 address space from a single VP in EU in April 2022
 - 1,216 DoQ resolvers, of which 313 additionally support DoH and DoUDP
 - Geographical Distribution
 - EU: 130
 - AS: 128
 - NA: 49
 - AF/OC/SA: 2 each
- Vantage Points
 - 6 distributed Amazon EC2 instances



Methodology



- Tooling
 - Selenium with Chromium: Top 10 most popular webpages (Tranco April 12th 2022)
 - DNS Proxy: DNS over QUIC / HTTPS / UDP
- Measurements
 - Every webpage (10) using each DNS protocol (3) via every resolver (313) from all vantage points (6)
 - Repeated every 48 hours over the course of one week in April 2022
 - 2 navigations: (a) cache warming, and (b) actual Web performance measurement
 - Populate DNS Cache of the resolver
 - QUIC Version negotiation and Address Validation
 - TLS 1.3 Session Ticket



Evaluation – Measurement Overview

- Observations: DoQ: 57,393 / DoH: 56,840 / DoUDP: 57,032
- DNS over QUIC
 - TLS 1.3 Session Resumption 100%
 0-RTT 0%
 - QUIC Version 1
 89%
 - DoQ Draft Version 02
 87%
- DNS over HTTPS
 - TLS 1.3 Session Resumption
 - O-RTT 0%
 TCP Fast Open 0%
 - HTTP/2 100%

99%

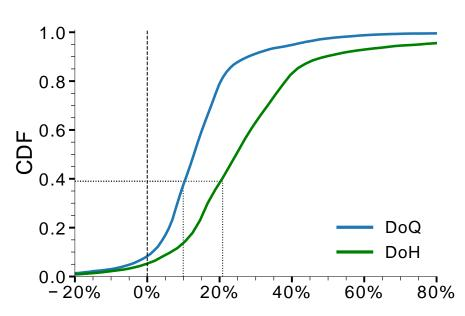
Evaluation – Metrics



- First Contentful Paint: time until the first visible image or text is shown on the screen
- Page Load Time: time difference between the start of the page load and the onLoad event
- Medians for each [vantage point:resolver:DNS protocol] combination to account for geographical distances between VP and resolvers
- Compare the per-protocol medians corresponding to a pair of [vantage point:resolver]



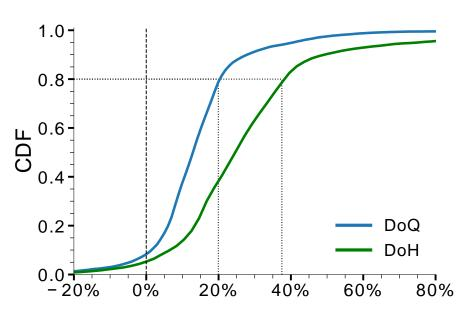
Evaluation – First Contentful Paint over all webpages



- Relative FCP differences between
 - DoUDP (baseline)
 - DoQ
 - DoH
- 40% of DoQ measurements increase the FCP by 10% or less, DoH by 20%



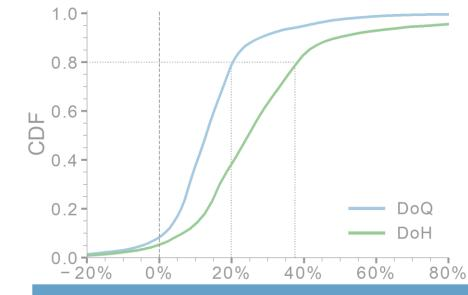
Evaluation – First Contentful Paint over all webpages



- Relative FCP differences between
 - DoUDP (baseline)
 - DoQ
 - DoH
- 40% of DoQ measurements increase the FCP by 10% or less, DoH by 20%
- 20% of DoQ measurements increase the FCP by 20% or more, DoH by 40%



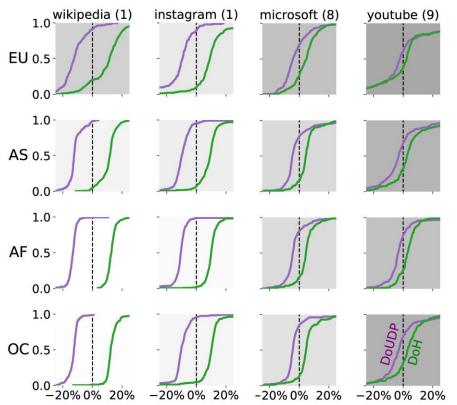
Evaluation – First Contentful Paint over all webpages



- Relative FCP differences between
 - DoUDP (baseline)
 - DoQ
 - DoH
- 40% of DoQ measurements increase the FCP by 10% or less, DoH by 20%
- 20% of DoQ measurements increase the FCP by 20% or more, DoH by 40%
- 10% of DoQ and DoH measurement decrease the FCP

DoQ significantly improves over DoH

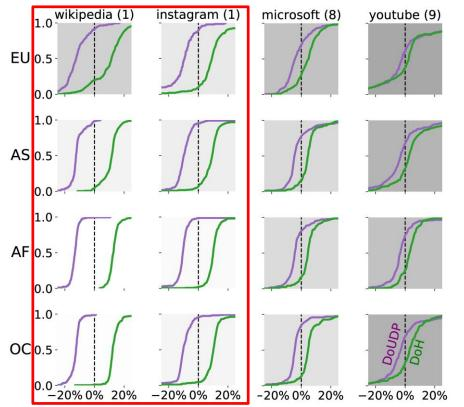




- Relative PLT differences between
 - DoQ (baseline)
 - DoUDP
 - DoH
- Lighter background color: a higher percentage of DoQ Page Loads are faster than DoH
- Improvements diminish the more DNS queries are required for loading a webpage (darker color)

Luca Schumann | luca.schumann@tum.de | Technical University of Munich

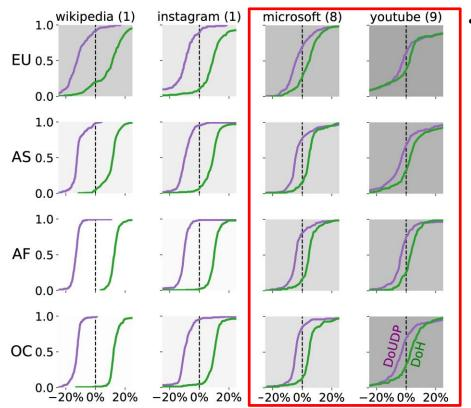




- Simple webpages
 - DoQ improves the PLT over DoH by up to 10% in the median
 - DoQ worsens the PLT over DoUDP by up to 10% in the median
 - Cost of encryption is the largest

Luca Schumann | luca.schumann@tum.de | Technical University of Munich

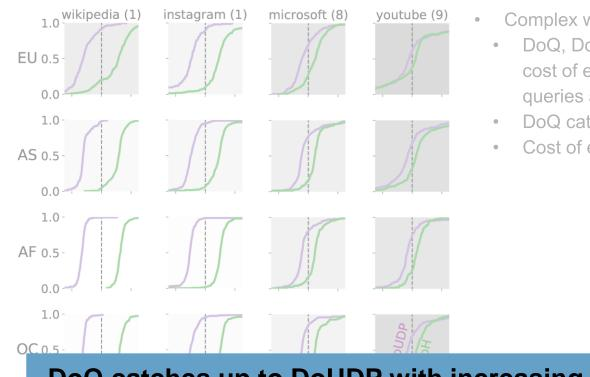




- Complex webpages
 - DoQ, DoH, and DoUDP PLT get closer as the cost of encryption amortizes the more DNS queries are required
- DoQ catches up to DoUDP
- Cost of encryption is the smallest

Luca Schumann | luca.schumann@tum.de | Technical University of Munich





- Complex webpages
 - DoQ, DoH, and DoUDP PLT get closer as the cost of encryption amortizes the more DNS queries are required
 - DoQ catches up to DoUDP
 - Cost of encryption is the smallest

DoQ catches up to DoUDP with increasing complexity of webpages


Conclusion



- Encrypted DNS does not have to be a compromise
 - DoQ improves over DoH with up to 10% faster page loads for simple webpages
 - DoQ catches up to DoUDP with increasing complexity of webpages
 - 10 webpages / 313 resolvers
- Work is ongoing
 - Unused potential due to missing support for 0-RTT
 - DNS over HTTPS/3
 - Support recently added by Cloudflare DNS, Google Android and Public DNS

DoQ makes encrypted DNS much more appealing for the Web





https://bit.ly/3TtqHMV


Code & Dataset



https://bit.ly/3CZ7qME

DoQ makes encrypted DNS much more appealing for the Web





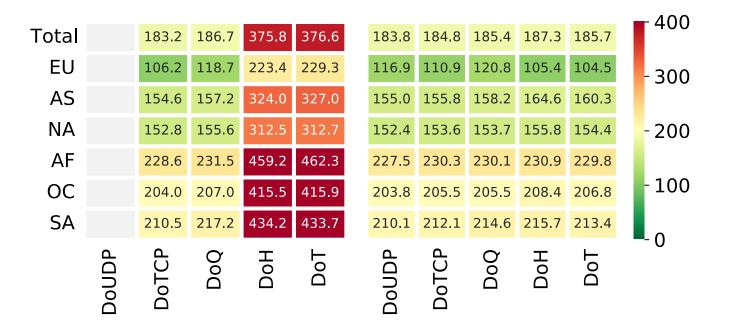


Evaluation – Single Query Sizes

	DoUDP	DoTCP	DoQ	DoH	DoT
Single Query Sizes (median IP payload in bytes)					
- Total	122	382	4444	2163	1522
— Handshake C->R	_	72	2564	569	551
- Handshake R->C	—	40	1304	211	211
- DNS Query	59	149	190	579	261
- DNS Response	63	121	386	804	499

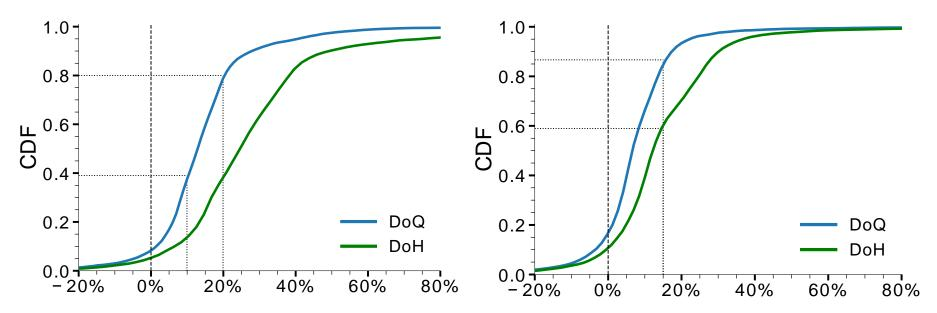


Evaluation – Response Times





Evaluation – FCP and PLT



14% of DoQ / 41% of DoH measurements increase the PLT by 15% or more